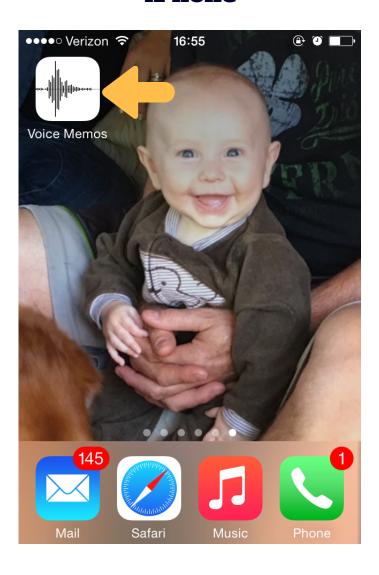


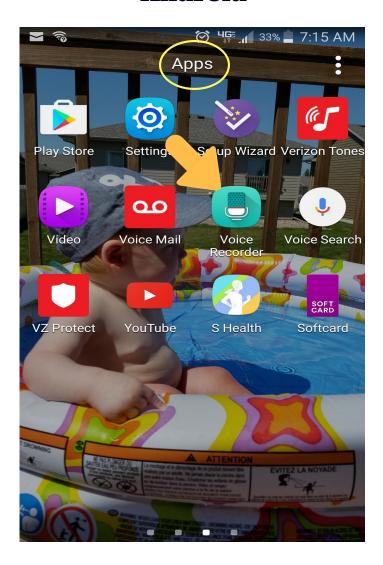
Record on your Smartphone

Open the Voice Recorder on your smartphone



iPhone







Record on your Smartphone

Begin a new recording.
The timer will keep track
of the time



iPhone







Record on your Smartphone

Introduce yourself, or have the interviewee introduce themselves



Hi, my	name is	I'm
years o	ld and I'm he	ere with,
my	I am a _	or I have
Ed anod bear and the first transfer of the f	story about	
88	Mic	

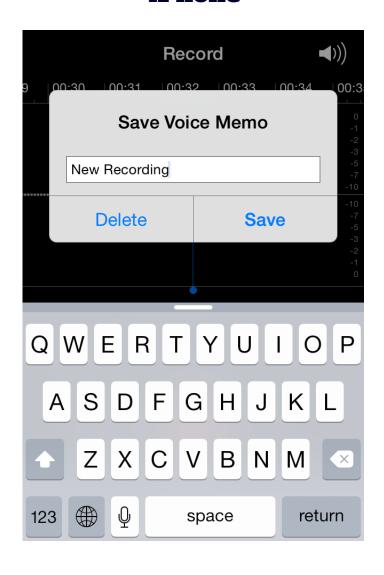


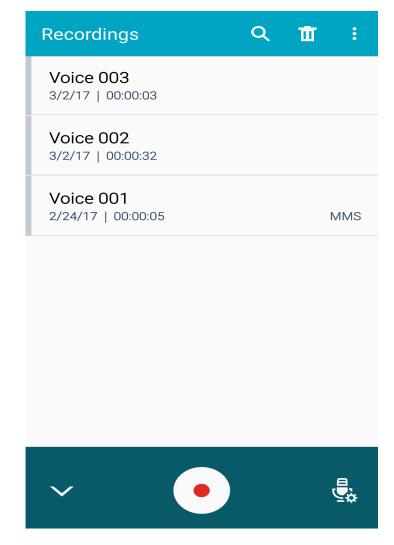
Submit Your Fish Story

Save the voice memo and name the file



iPhone





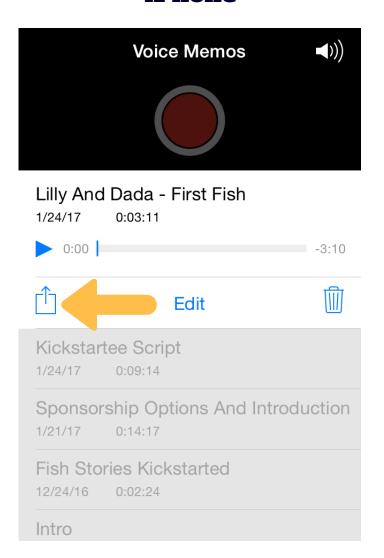


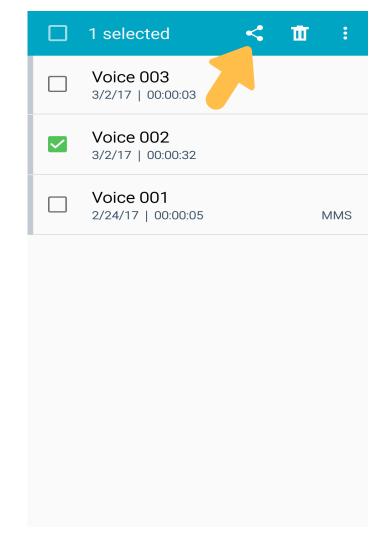
Submit Your Fish Story

Select the Share icon for the file you'd like to send



iPhone





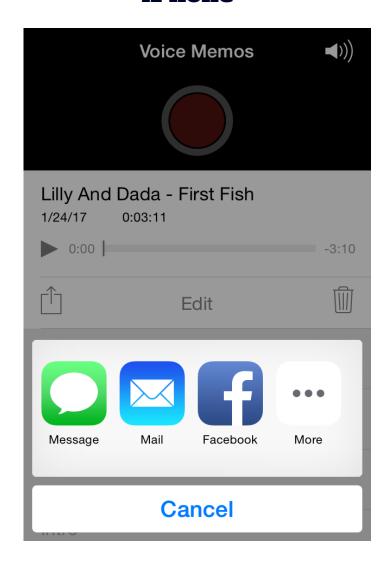


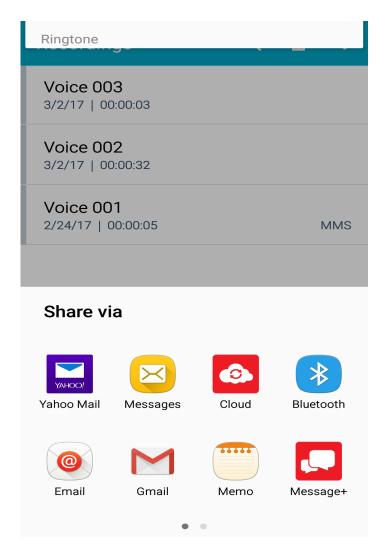
Submit Your Fish Story

Send the file to story@fishstories.org



iPhone







Keywords are the Key



The Fish Stories Archive uses search terms and keywords to tag your file and look it up at a later date. This is a very important part of the process, so take your time and think about what you would like to include.

Name of person submitting audio file:

Date:

Location (City, State):

Tell us who is mentioned in the story (First and Last name).

Describe what your story is about in two sentences or less.

Title of your story (Example: How John met his lifetime fishing partner Lois)

Basic Keywords (Fishing style, species, family/friends, veteran, time of year, etc):

Location Details (Names of places relevant to story. Cities/States, bodies of water, lodges/resorts/restaurants, etc)

Groups/Partners (If you are affiliated with any groups/organizations relevant to this story)



You are Awesome!

8 Step 8

CELEBRATE! YOU JUST ARCHIVED A FISH STORY. NICE WORK!

